



Colour is our nature

6A DMX/RDM Full-Colour Dimmable LED Driver

LINEARdrive

LINEARdrive gives you infinite colour control for low-voltage LED applications ranging from single colour for accent and cove lighting all the way up to RGBW for full colour entertainment product solutions. This constant voltage LED driver is DMX/RDM compatible and allows you to create your colour or dynamic show without an external controller. Symbiosis ensures the LED driver works seamlessly together with LED modules, controls and intelligent luminaire elements.

Product offering



LINEARdrive 180/D

Part number (P/N)	LIN180D3
Product description	LINEARdrive, 180W, DMX/RDM , 4 control channels, constant voltage, 4 outputs, plastic long

Programming tools

Programming interface	TOOLbox pro (TLU20504)
Programming cable set	TOOLbox pro to LED driver, programming cable, 5pcs (TLC03051)
Programming software	FluxTool
Programming via product display	The parameters can be set via the display on the driver. For instructions, please see the Menu Structure Quick Start Guide.

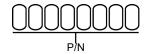
Warranty

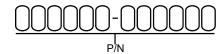






Order number configurator





P/N	LED driver part number
Input characteristics	
Nominal input voltage DC	12 - 28V
Maximum input current	6A, irrespective of PSU voltage
Output characteristics	
LED output load	RGBW @ 12V: 1.5A RGB @ 12V: 2A RGBW @ 24V: 1.5A RGB @ 24V: 2A
Maximum LED output power	180W
Number of LED outputs	4 (UL Class 2)
LED output voltage	12 - 24V
Circuit protection	To prevent excessive output current from damaging the LED driver, it is highly recommended to use circuit protection appropriate for your application's nominal and inrush current requirements in combination with an OVP, OVC short circuit protected AC/DC adapter.
Control characteristics	
Control channels	4
Control protocol	DMX/RDM




Dimming range	100% - 0.1%
Dimming curve options	Logarithmic (default) Linear
Dimming method	HydraDrive
Driver configuration	Via 3-button user interface on driver
Dimming curves	100 90 80 70 60 40 30 20 10 0 20 10 0 10 10 10 10 10 10 10 10

Environmental conditions

Operating ambient temperature (Ta) range	-20 °C to +50 °C
Maximum operating case temperature (Tc max)	65 °C



LED driver mechanical details




Length (L)	typical: 153 mm / 6.02 in
Width (W)	typical: 50 mm / 1.97 in
Height (H)	typical: 23 mm / 0.91 in
Weight	120 g

Packaging

Products per box 12 pcs

Connector layout



Wiring specifications

Wire core cross section	0.5 - 1.5 mm ² AWG 20 – 16
Wire strip length	9.0 mm / 0.35 inch





Standards and compliance	
UL, recognized component	UL 1310 UL 8750
ENEC safety	EN 61347-1 EN 61347-2-13 (Emergency lighting)
Conducted emissions	EN 55015
Radiated emissions	EN 55015
DMX	E1.11 – 2008, USITT DMX512-A ANSI E1.20
Restriction of hazardous substances	RoHS3 (Directives 2011/65/EU-2015/863/EU)

Certifications



Salety	
<u>A</u>	Risk of electrical shock. May result in serious injury or death. Disconnect power before servicing or installing.
<u></u>	The LED driver may only be connected and installed by a qualified electrician. All applicable regulations, legislation, and building codes must be observed. Incorrect installation of the LED driver can cause irreparable damage to the LED driver and the connected LEDs.
	Pay attention when connecting the LEDs: polarity reversal results in no light output and often damages the LEDs.
<u></u>	LED drivers are designed and intended to operate LED loads only. Powering non-LED loads may push the LED driver outside its specified design limits and is, therefore, not covered by any warranty.
i	eldoLED products are designed to meet the performance specifications as outlined at certain operating conditions in the data sheet. It is the responsibility of the fixture manufacturer to test and validate the design and operation of the system under expected and potential use cases, including faults.
i	Please observe voltage drop over long cable lengths. Longer cable lengths increase EMI susceptibility.
i	Product renderings and dimensional drawings are generic for the housing type. Product label, connector type and quantity may vary.







Europe, Rest of World

eldoLED B.V. Science Park Eindhoven 5125 5692 ED Son The Netherlands

E: info@eldoled.com W: www.eldoled.com North America

eldoLED America One Lithonia Way Conyers, GA 30012 USA

E: info@eldoled.com W: www.eldoled.com